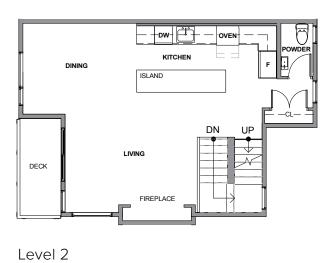
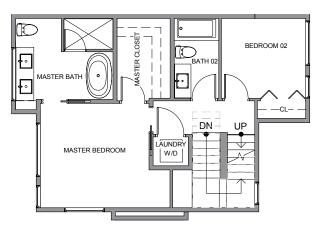


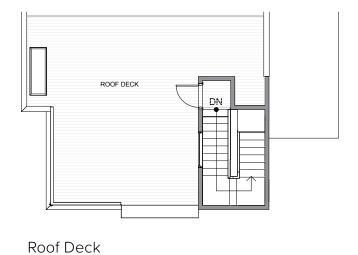
Level 1

928A Broadway E, Seattle, WA 98102





Level 3



Approx. 1792 sf | 3 beds | 3.25 baths | 1 car garage | open concept

