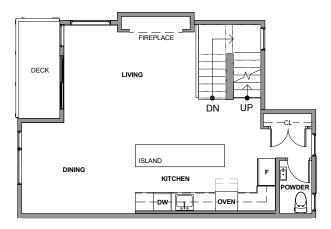


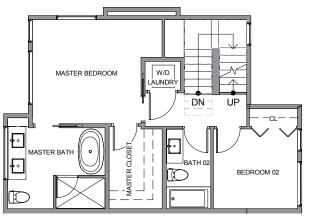
Level 1



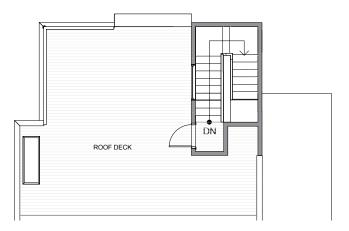
Level 2

928B Broadway E, Seattle, WA 98102 Approx. 1788 sf | 3 beds | 3.25 baths | 1 car garage | open concept

Floor plans are provided for illustrative and general informational purposes only. In a continuing effort to improve our products and designs, final construction elevations, square footages, floor plan layouts and/or materials and colors may vary. Buyer to verify all information to their own satisfaction.



Level 3



Roof Deck



Habitat for the Modern Life Form.